

Journal of Education, Society and Behavioural Science

Volume 37, Issue 6, Page 1-13, 2024; Article no.JESBS.118664 ISSN: 2456-981X

(Past name: British Journal of Education, Society & Behavioural Science,

Past ISSN: 2278-0998)

Analysis of Factors Influencing Experimental Teaching Satisfaction Based on ISM-MICMAC

Huaping Xu a* and Decheng Zhang a

^a Yancheng Teachers University, China.

Authors' contributions

This work was carried out in collaboration between both authors. Author HX designed the study and wrote the drafts of the manuscript. Author DZ wrote part of recommendations and suggestions. Both authors read and approved the final manuscript.

Article Information

DOI: https://doi.org/10.9734/jesbs/2024/v37i61323

Open Peer Review History:

This journal follows the Advanced Open Peer Review policy. Identity of the Reviewers, Editor(s) and additional Reviewers, peer review comments, different versions of the manuscript, comments of the editors, etc are available here:

https://www.sdiarticle5.com/review-history/118664

Received: 05/05/2024 Accepted: 06/07/2024 Published: 15/07/2024

Original Research Article

ABSTRACT

The satisfaction with experimental teaching is of utmost importance for improving educational quality, promoting student development, and fostering the professional growth of teachers. Researching the factors influencing satisfaction with experimental teaching, as well as the hierarchical relationships and mechanisms of action among these factors, provides significant theoretical foundations and practical guidance for conducting scientific and targeted reforms in experimental teaching. Based on literature research and questionnaire surveys, fifteen factors affecting experimental teaching satisfaction were selected across five dimensions: teachers, curriculum, students, environment, and interaction. The Interpretive Structural Modeling (ISM) was used to reveal the hierarchical relationships among these factors, and the Cross-Impact Matrix Multiplication Applied to a Classification (MICMAC) method was employed to validate the model's scientific validity and assess the driving forces and dependencies of each factor. The research results indicate that self-efficacy, academic emotions, perceived course value, teacher-student

*Corresponding author: E-mail: xuhp@yctu.edu.cn;

Cite as: Xu, Huaping, and Decheng Zhang. 2024. "Analysis of Factors Influencing Experimental Teaching Satisfaction Based on ISM-MICMAC". Journal of Education, Society and Behavioural Science 37 (6):1-13. https://doi.org/10.9734/jesbs/2024/v37i61323.

interaction, and peer interaction are direct factors influencing experimental teaching satisfaction and exhibit a high level of interdependence. Teacher's teaching competence, laboratory management, course content, course resources, and laboratory environment are deeper influencing factors with strong driving forces, positively impacting both the direct factors and intermediary factors such as teaching models and course assessment. Based on the analysis results, improvement strategies, and recommendations are proposed to enhance the quality of experimental teaching and the effectiveness of talent development.

Keywords: Teaching satisfaction; experimental teaching; ISM; MICMAC; factors analysis.

1. INTRODUCTION

High-quality development is the lifeline of higher education, and teaching satisfaction is an important indicator for measuring the quality of education. The report of the 20th National Congress of the Communist Party of China pointed out that providing education that satisfies the people is an important support for implementing the strategy of invigorating China through science and education and developing a strong workforce for the modernization drive [1-3]. In the Implementation Plan for the Evaluation and Assessment of Undergraduate Education in Education Institutions (2021-2025) Higher released by the Ministry of Education, the evaluation index system states that "student satisfaction with learning and personal growth" will be used as an important indicator for measuring the effectiveness of university education. Experimental teaching is a crucial component in nurturing students' practical and innovative abilities, [4]. Therefore, studying the influencing factors and mechanisms undergraduates' experimental teaching satisfaction has practical guiding significance for improving the quality of experimental teaching, enhancing students' comprehensive qualities, and promoting high-quality development in higher education.

2. LITERATURE REVIEW

In the education field of China, the widely accepted and adopted interpretation of "teaching" is considered a bilateral activity involving both "teaching" and "learning", emphasizing the unity of teaching and learning, [5]. The concept of teaching satisfaction is derived from customer satisfaction theory [6], with an important viewpoint being that education is a product, and students are the consumers of this product; in the process of "consumption", the product's value influences students' satisfaction and their willingness to continue learning; teaching satisfaction reflects learner's experience and the degree to which their learning expectations are

met. Student satisfaction with experimental teaching assesses the difference between the learning outcomes and learning expectations during the teaching process. It is one of the indicators for evaluating the effectiveness of experimental teaching, [7]. Deng Ping'an (2015) demonstrated through empirical research that teaching content and teaching attitudes are the main factors influencing student satisfaction, [8]. Yu Huai and Huang Yan's research (2023) indicates that teaching methods, attitudes, teaching proficiency, and textbook selection significantly influence the satisfaction levels of university students, [9]. Xiong Huajun's (2013) study, using a multiple-group structural equation model, indicates that satisfaction with teaching process. resources, teaching teaching management, teaching objectives, pedagogical scholarship differs among students of different grades, genders, and majors, [10]. Li Dan (2013), through empirical research, has shown that student engagement in teaching, teacher competence, students' learning attitudes. and the experimental environment all significantly influence satisfaction with experimental teaching. [11]. Gao Jiangjiang and others (2018) have researched virtual experiment learning satisfaction in the MOOC (Massive Open Online Course) environment and found it closely related to factors such as the appropriateness of experimental content design, the flexibility of experimental operations, the intuitiveness of experimental operations, aiding learners in understanding and acquiring knowledge. stimulating learner interest, the interaction frequency between learners and teachers, and time management skills, [12]. Li Xian (2019) collected data through questionnaires and conducted empirical research using the Logistic model. It was found that teacher factors, student factors, and environmental factors are important factors influencing the satisfaction of college students with English teaching, [13], Zhu Liancai and others (2020), based on the perspective of students' teaching experiences, surveyed the satisfaction of learning in large-scale online open teaching. They proposed that the fundamental reasons affecting students' satisfaction with online learning lie in learning objectives, teacherstudent interaction, and teacher attention to student progress [14]. Zhang Xueyan and others (2020), using open-education learners as their research subjects, employed the structural model to conduct research and found that student selfefficacy, academic emotions, and teacherinteraction are important factors influencing online teaching satisfaction [15]. Li Mengxuan and others (2022), based on through empirical satisfaction theory and research, discovered that optimizing teaching content, establishing case resource libraries, launching interaction between teachers, students, and computers, and conducting developing experiments are significant for enhancing perception of the students' quality experimental teaching, thereby providing essential importance for the satisfaction of students majoring in engineering management

As seen above, most of the existing research currently focuses on revealing the positive and negative impacts of various subjective and objective factors on satisfaction. However, there is a lack of research on the hierarchical structure and interaction mechanisms between these factors. The theoretical basis of the research largely relies on customer satisfaction theory, while overlooking the systematic nature of teaching and the differences between the teaching process and the consumption process. This study intends to use a combination of statistical analysis and systems engineering methods to establish an ISM hierarchy model of influencing experimental satisfaction. The model's validity will be verified using the MICMAC method, aiming to reveal the hierarchical relationships and drivingdependency relationships between these factors. Based on the analysis results, this study will improvement strategies recommendations to enhance the quality of experimental teaching and the effectiveness of talent development.

3. RESEARCH METHODS AND FRAMEWORK

3.1 Research Methods

3.1.1 Interpretive structural model

Interpretive Structural Modeling, abbreviated as ISM, uses two-dimensional matrix mathematical operations to construct an intuitive multi-level

structural model by connecting related factors using directed edges. It can transform the complex and abstract relationships among various system factors into visual graphics, making it easier to analyze the compositional relationships between factors in complex systems and study the positions and roles of factors within the system.

The modeling steps of the ISM are as follows: establish goals and identify system factors; experts analyze the degree of correlation between elements based on their systematic knowledge and practical experience, and assign scores to determine the adjacency matrix A; calculate the reachability matrix M based on the adjacency matrix A; partition the reachability matrix M into levels and obtain a reduced reachability matrix M1 through the sorted reachability matrix M0; draw the Interpretive Structural Model diagram based on the reachability matrix M1.

3.1.2 Cross-impact matrix multiplication applied to classification

Cross-Impact Matrix Multiplication Applied to Classification (MICMAC) is a method that uses the reachability matrix obtained in the ISM model determines the driving forces dependencies of factors in the system based on matrix multiplication principles, analyzes the impact and dependency relationships between various factors in the system, and clarifies the status and roles of each factor. The results of the MICMAC method are represented on a twodimensional coordinate system with driving forces on the vertical axis and dependencies on the horizontal axis. Each factor is categorized into the corresponding quadrant based on its dependency and driving force. The coordinate system is divided into four quadrants as follows: Quadrant I corresponds to the autonomous factor group, Quadrant II corresponds to the dependent factor group, Quadrant III corresponds to the factor group, and Quadrant corresponds to the independent factor group. The combination of the MICMAC method and the ISM model serves a dual purpose. On one hand, it helps identify the direct factors, intermediate factors, foundational factors, and root factors influencing experimental teaching satisfaction. This aids in pinpointing the critical factors that require focused management and intervention. On the other hand, it allows for the mutual validation of MICMAC results and the ISM model. ensuring the accuracy and consistency of the model outcomes.

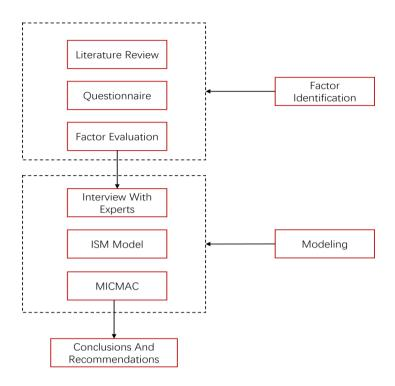


Fig. 1. Research framework

3.2 Research Framework

This study applies the ISM-MICMAC method to analyze the hierarchical relationships and mechanisms among the influencing factors of experimental teaching satisfaction. The research methodology aligns closely with the research topic. Based on the ISM analysis, MICMAC is further utilized to conduct quantitative analysis, representing the driving and dependency relationships among factors through a coordinate system. The specific research process is as follows: initially identify the influencing factors of experimental teaching satisfaction literature research; design a Likert scale based on the initially identified influencing factors to conduct a questionnaire survey among students, evaluating the influencing factors of experimental teaching satisfaction; conduct expert interviews determine the relationships factors, and use MATLAB to construct adjacency and reachability matrices, establishing direct indirect relationships among influencing factors; decompose the reachability matrix to clarify the hierarchical structure of the influencing factors of experimental teaching satisfaction and generate a graph; use MICMAC analysis to determine the driving dependency relationships among the influencing factors of experimental teaching satisfaction; summarize the research findings and provide strategies to improve experimental teaching satisfaction.

4. SELECTION AND EVALUATION OF FACTORS AFFECTING SATISFACTION

4.1 Factors Selection

Schwab proposed that there are four major elements influencing course implementation, which include teachers, students, teaching content, and the teaching environment [17]. Based on this theory and combining it with literature research, factors with different expressions but similar meanings were extracted and integrated and expert opinions were sought. Ultimately, 15 influencing factors were selected from five dimensions: teachers, students, curriculum, environment, and interaction, as shown in Table 1.

4.2 Factors Evaluation

To ensure the reliability of the factors influencing experimental teaching satisfaction, the study further used the Likert scale to assess the factors listed in Table 1.

4.2.1 Questionnaire design

Based on the initial determination of factors, a questionnaire on the factors influencing

Table 1. Factors affecting experimental teaching satisfaction

Dimensions	Influencing Factors	Code	Explanations of Factor Connotation		
	Self-Efficacy	F ₁	The degree of students' confidence in their ability to complete course learning tasks, such as their confidence in facing and overcoming difficulties or obstacles encountered during the learning process of experimental courses, and their ability to express themselves and communicate confidently [18].		
Students	Academic Emotions	F ₂	Emotions directly related to the learning process and outcomes, including joy, excitement, boredom, frustration, and anxiety, etc [19].		
	Perceived Course Value	F ₃	Perceiving that experimental teaching enhances problem-solving, teamwork, professional competence, and contributes to employment, further education, and lifelong development [20,21].		
	Teaching Attitudes	F ₄	Teachers' attitude towards students and teaching activities as reflected in whether the teacher provides patient experimental guidance, diligently corrects and provides feedback on experiment reports, etc [15].		
Teachers	Teaching Abilities	F ₅	Teachers' professional knowledge, student abilities, research skills, and comprehensive teaching skills, [22,23],		
	Individual Styles	F ₆	Teachers' language style, personality traits and charm, [24]		
Courses	Course Content	F ₇	Experimental teaching content reflects professional features, includes diverse cases, and is closely linked to theory [8,9]		
	Teaching Modes	F ₈	Using technologies and methods such as the Internet, and big data, to implement flipped classrooms, blended learning, virtual experiments, and simulation experiments [25,26],		
	Evaluation And Assessment	F ₉	Adopted evaluation methods and courses have clear assessment criteria and fair and reasonable evaluation [27]		
	Course Resources	F ₁₀	Availability of experimental guides, help manuals, and personalized learning resources [15,16].		
Environments	Laboratory Environment	F ₁₁	Reasonable Layout, well-equipped, and tidy experimental teaching sites [11].		
	Teaching Software, Platforms, And Instruments	F ₁₂	Experimental environment is built aligned with experimental content, condition and performance of experimental instruments and equipment [28,29]		
	Laboratory Management	F ₁₃	Providing open experimental opportunities, and student-friendly management [11].		
Interaction	Teacher-Student Interaction	F ₁₄	Communication and interaction between teachers and students on experiment content, both online and offline, during or after experimental teaching [12].		
Interaction	Student-Student Interaction	F ₁₅	Communication and interaction among students on experiment content, both online and offline, during or after experimental teaching [12].		

experimental teaching satisfaction was designed. The questionnaire consists of two parts: basic information about the respondents and a measurement scale comprising 15 factors that influence experimental teaching satisfaction. The survey data are scored using the Likert five-point scale method. "Very Dissatisfied" is scored as 1 point, "Dissatisfied" as 2 points, "Satisfied" as 3 points, "Quite Satisfied" as 4 points, and "Very Satisfied" as 5 points.

4.2.2 Questionnaire overview

Between July 2, 2022, and December 30, 2022. an online survey was conducted on students majoring in science and engineering at three undergraduate colleges in Yancheng, Jiangsu, and Handan, Hebei. A total of 516 survey questionnaires were received, after excluding invalid questionnaires with excessively short completion times, logical contradictions in responses, and responses indicating Satisfied" for all questions, the final number of questionnaires was 504. Descriptive statistical analysis of the questionnaires revealed that the gender distribution was 50.5% male and 49.5% female. Regarding the academic year of the respondents, 31.1% were freshmen (Year 1), 26.6% were sophomores (Year 2), 25.6% were juniors (Year 3), and 16.7% were seniors (Year 4). The students belonged to a total of 11 majors across the three institutions, with the top three major categories being Computer Science at 20.6%. Mechanical Design and Manufacturing 16.4%, and Chemical Engineering at 10.5%.

4.2.3 Exploratory factors analysis

The questionnaire underwent reliability and validity testing by SPSS PRO software. The Cronbach's α coefficient was 0.97, indicating the high reliability of the questionnaire. The validity coefficient, KMO, was 0.93, suggesting good overlap among the variables. The significance level of Bartlett's Test of Sphericity was 0.000, indicating extreme significance, which means that the data is suitable for factor analysis. Through principal component factor analysis, all factors loading coefficients were greater than 0.5, indicating the high structural validity of the questionnaire. Factors with eigenvalues greater than 1 were selected and the total variance explained was 75.42%, showing that the selected factors effectively represent the information of each variable.

5. ISM OF FACTORS AFFECTING EXPERIMENTAL TEACHING SATIS-FACTION

5.1 Establishment of the Adjacency Matrix

To determine whether there was a correlation between different factors, this correlation was represented with binary logical values in the form of an adjacency matrix, denoted as A=[Fij] (i, j=1,2,3...,15), where Fij signifies the relationships between different factors. To minimize the influence of expert bias and subjectivity on the final results, seven teachers with associate professor or higher academic titles, who had extensive experience in experimental teaching, were invited to assess the relationships between the 15 factors. If more than half of the experts considered that factor Fi had an impact on factor Fi, then Fij=1; otherwise, if the experts believed that factor Fi had no impact on factor Fi, then Fij=0. In cases where expert opinions were similar, the ISM team, combining the experts' opinions, determined the influence relationship of factor Fi on Fj. Using the aforementioned method, the obtained adjacency matrix is shown in Fig. 2.




Fig. 2. Adjacency Matrix A

5.2 Calculation of the Reachability Matrix

The adjacency matrix only represents direct influence relationships between F1 to F15. To determine both the direct and indirect influence relationships among factors and their transitivity, it is necessary to generate the reachability matrix. The specific all gorithm for the reachability matrix is as follows: when the adjacency matrix A satisfies $(A+1)^n-1\neq (A+1)^n=(A+1)^n+1$

=M(n=1,2,...), then M is the reachability matrix, where the matrix I is the identity matrix. The reachability matrix M was obtained using MATLAB, as shown in Fig. 3

Fig. 3. The reachability matrix M

5.3 Hierarchical Division

In the reachability matrix, the elements in the Fi row, which are all 1, correspond to the reachable set R(Fi) of the influencing factor Fi. The elements in the Fi column of the reachability matrix, which are all 1, correspond to the precedent set Q(Fi) of the influencing factor Fi. If $R(F_i) \cap Q(F_i) = R(F_i)$, then the factors in $R(F_i)$ belong to the first layer of the hierarchy. After removing the first layer, the rows and columns corresponding to the elements in the first layer of the reachability matrix are deleted, and this process is repeated until the hierarchical level of each factor in the system is determined. Following the above steps, the 15 factors are divided into four layers: the first layer includes F₁, F₂, F₃, F₁₄, F₁₅; the second layer includes F₄, F₈, F₉; the third layer includes F₆, F₇, F₁₀, F₁₁, F₁₂; and the fourth layer includes F₅, F₁₃.

Table 2. The reachable sets and precedent sets in the reachability matrix

No	The Reachable Sets R (Fi)	The Precedent Sets Q(F _i)	The Intersection R(F _i)∩Q(F _i)
F ₁	1, 2, 3, 14, 15	1, 2, 3, 4, 5, 6, 7, 8, 9, 10, 11, 12, 13, 14, 15	
F ₂	1, 2, 3, 14, 15	1, 2, 3, 4, 5, 6, 7, 8, 9, 10, 11, 12, 13, 14, 15	1, 2, 3, 14, 15
F ₃	1, 2, 3, 14, 15	1, 2, 3, 4, 5, 6, 7, 8, 9, 10, 11, 12, 13, 14, 15	1, 2, 3, 14, 15
F ₄	1, 2, 3, 4, 14, 15	4, 5, 6, 7, 10, 11, 12, 13	4
F ₅	1, 2, 3, 4, 5, 6, 7, 8, 9, 10, 11, 12, 14, 15	5	5
F ₆	1, 2, 3, 4, 6, 7, 8, 9, 10, 11, 12, 14, 15	5, 6, 7, 10, 11, 12, 13	6, 7, 10, 11, 12
F ₇	1, 2, 3, 4, 6, 7, 8, 9, 10, 11, 12, 14, 15	5, 6, 7, 10, 11, 12, 13	6, 7, 10, 11, 12
F ₈	1, 2, 3, 8, 14, 15	5, 6, 7, 8, 10, 11, 12, 13	8
⊢ 9	1, 2, 3, 9, 14, 15	5, 6, 7, 9, 10, 11, 12, 13	9
F ₁₀	1, 2, 3, 4, 6, 7, 8, 9, 10, 11, 12, 14, 15	5, 6, 7, 10, 11, 12, 13	6, 7, 10, 11, 12
F ₁₁	1, 2, 3, 4, 6, 7, 8, 9, 10, 11, 12, 14, 15	5, 6, 7, 10, 11, 12, 13	6, 7, 10, 11, 12
F ₁₂	1, 2, 3, 4, 6, 7, 8, 9, 10, 11, 12, 14, 15	5, 6, 7, 10, 11, 12, 13	6, 7, 10, 11, 12
F ₁₃	1, 2, 3, 4, 6, 7, 8, 9, 10, 11, 12, 13, 14, 15	13	13
F ₁₄	1, 2, 3, 14, 15	1, 2, 3, 4, 5, 6, 7, 8, 9, 10, 11, 12, 13, 14, 15	1, 2, 3, 14, 15
F ₁₅	1, 2, 3, 14, 15	1, 2, 3, 4, 5, 6, 7, 8, 9, 10, 11, 12, 13, 14, 15	1, 2, 3, 14, 15

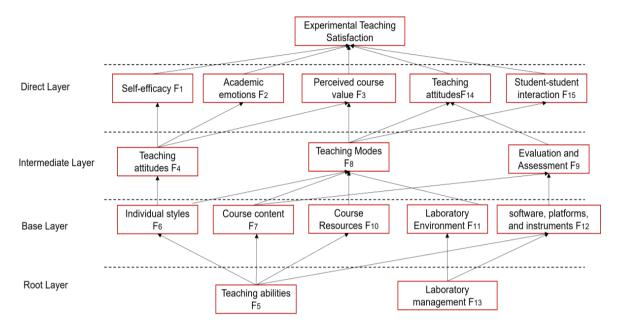


Fig. 4. ISM of experimental teaching satisfaction

5.4 ISM Analysis of Factors Affecting Experimental Teaching Satisfaction

Based on the results of hierarchical division and to ensure the simplicity and readability of the model, the influence relationships between factors across different layers were ignored, and an Interpretive Structural Model was constructed. According to the relationships between system factors, the first layer represents direct factors, the second layer, intermediate factors, the third layer, foundational factors, and the fourth layer, root factors. Root factors include proficiency (F_5) teaching and laboratory management (F₁₃). Foundational factors include personal style (F₆), teaching content (F₇), resources laboratory $(F_{10}),$ and environment (F₁₁). Root and foundational layer factors are the deep-seated factors influencing experimental teaching, with the most significant impact and the most obvious effects. Intermediate layer factors include teaching (F_4) , teaching mode assessment (F₉), which play a bridging role, having relationships of influencing and being influenced. Direct factors include self-efficacy academic emotions perceived (F_2) , (F₁), course value (F₃), teacher-student interaction (F_{14}) , and student-student interaction (F_{15}) . These factors need to exert their influence through intermediate and foundational factors and are the most direct factors affecting experimental teaching satisfaction, as shown in Fig. 4.

6. MICMAC ANALYSIS OF FACTORS AFFECTING EXPERIMENTAL TEACHING SATISFACTION

The MICMAC model is calculated based on the reachability matrix M. The driving force is the number of elements with a value of 1 in the row of each factor in M, while the dependency is the number of elements with a value of 1 in the column corresponding to each factor in M. The numerical values of the driving force and dependency of influencing factors are shown in Table 3, and the classification of the driving force and dependency of influencing factors is illustrated in Fig. 5.

In the ISM, most factors are categorized as independent, dependent, and autonomous factors, with no linkage factors. This indicates that the selected factors are representative, and the system exhibits good stability.

1. In the ISM, factors from the foundational and root layers are located in the fourth quadrant, forming an independent factor group. This group includes teaching proficiency (F₅), personal style (F₆), course content (F₇), laboratory environment (F₁₁), course resources (F₁₀), experimental software platforms and instruments (F₁₂), and laboratory management (F₁₃). These factors not only have high driving forces but also have a broad scope of influence, affecting other factors to some extent.

- Such factors play a critically important role in determining experimental teaching satisfaction.
- 2. Factors in the direct layer of the ISM are all located in the second quadrant, forming a dependent factor group. This group includes self-efficacy (F₁), academic emotions (F₂), perceived course value (F₃), teacher-student interaction (F₁₄), and student-student interaction (F₁₅). They are the most direct and top-level factors affecting experimental teaching satisfaction, influenced significantly by lower-level factors in the system. They have low driving forces but high dependency.
- 3. Intermediate layer factors in the ISM, including teaching attitude (F₄), teaching

- mode (F₈), and assessment (F₉), are located in the first quadrant, forming an autonomous factor group. Autonomous factors have relatively low driving forces and dependencies, resulting in a smaller overall impact on the system. They play a bridging role and require coordinated control among various factors.
- 4. The third quadrant is a linkage group of independent and dependent factors with lower stability and prone to influence the system. As seen in Fig. 5, there are no linkage factors in the system, indicating that there are no strong interactions or counteractions between factors. The selection of factors exhibits good stability.

Table 3. The driving force and dependency of influencing factors

Influencing Factors	Driving Force	Dependency	Influencing Factors	Driving Force	Dependency
F ₁	15	5	F ₉	8	7
F ₂	15	5	F ₁₀	3	11
F ₃	15	5	F ₁₁	1	13
F ₄	5	6	F ₁₂	2	11
F ₅	1	10	F ₁₃	1	12
F ₆	7	9	F ₁₄	15	5
F ₇	7	9	F ₁₅	15	5
F ₈	9	6			

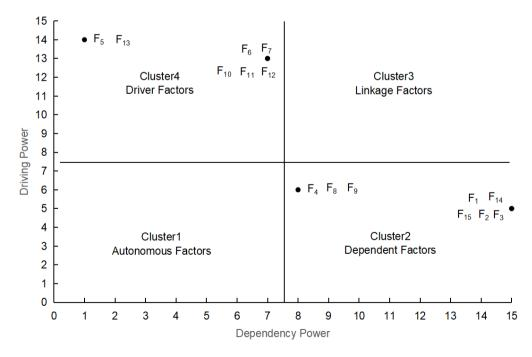


Fig. 5. MICMAC model of factors affecting experimental teaching satisfaction

7. CONCLUSION

This paper applied the ISM-MICMAC to analyze the factors influencing experimental teaching satisfaction. It revealed the logical hierarchical relationships driver-dependency relationships among these factors. Based on this analysis, it has proposed desirable strategies recommendations. which serve enhancing the references for quality experimental teaching. When establishing the ISM, the adjacency matrix was determined by expert ratings, and it's important to note that individual and subjective factors of the experts may have had some influence on the results.

8. RECOMMENDATIONS AND SUGGESTIONS

Based on the ISM-MICMAC analysis results of factors affecting experimental teaching satisfaction, the following recommendations and suggestions are proposed for experimental teaching.

8.1 Enhance Teachers' Teaching Abilities, Upgrade Teaching Content, Improve Laboratory Construction and Management and Prevent the 'Shortcoming Effect'

Experimentation is the foundation of innovation. Experimental teaching has requirements. On the one hand, it should be tailored to the school's orientation, the goals of talent development, and the specific conditions of the school's laboratories. Experimental projects should be set up according to specific needs. On the other hand. On the other hand, teachers need to have a high level of experimental teaching skills, demonstration and operational abilities, and, even more importantly, they should possess innovative practical skills guided by theory. Experimental instructors should, based on the characteristics of the experiments, restructure the experimental practice system and establish outcome-oriented, task-driven, projectbased practical teaching. This is an important way to stimulate students' motivation to learn, enhance their sense of accomplishment, and foster a sense of achievement.

Harnessing the advantages of new information technologies such as big data, artificial intelligence, and virtual reality has provided an intelligent and integrated experimental

environment for current experimental teaching. On the one hand, well-equipped laboratories for smart experimental teaching in an Internet+ environment should be established. In addition to real-time recording of students' experimental processes, observations, and results, they can also analyze students' practical behaviors, achieving a more process-oriented, diverse, and precise evaluation of experimental teaching. On the other hand, schools at all levels can develop virtual simulation experiments, providing students with an open and user-friendly virtual simulation environment. Students can conduct simulated experiments in an organized, standardized, safe, and cost-effective manner. Subsequently, these experiments can be validated through experiments, making experimental teaching more efficient. Schools can also engage in deep with businesses, establishing collaboration collaborative innovation laboratories between educational institutions and enterprises. This facilitates the cultivation of practical talents aligned with industry and corporate needs, enhancing students' professional abilities and professionalism.

8.2 With Students as the Center, Schools should Ignite their Motivations, Enhancing Their Efficiency and Leveraging the Synergy Between Teachers and Students

The key is to enhance the satisfaction with experimental teaching, and students should be placed in the center of teaching. Student self-efficacy, academic emotions, and perceived course value are subjective experiences and are also influenced by external factors.

First, we should establish the concept of wellrounded education with emphasizes on three key moral education, intellectual dimensions: education and physical education. Teachers, staff responsible for student affairs, and laboratory personnel management should collaborate to concern, understand students' psychological conditions, promptly relieve and regulate their mental and emotional issues, address their difficulties in learning and life, provide emotional support and encouragement, and help them maintain a positive state in academic emotions.

Second, experimental teaching is the process where students apply theoretical knowledge in practical experiments to test and discover knowledge and enhance their professional knowledge and skills. Teachers, based on the prerequisites of "higher-level, innovation, and challenge" in practical courses, gradually increase the complexity of problem-solving and experiments. Through continuous progression, students' self-efficacy is enhanced.

Third, teachers should adopt a variety of teaching methods flexibly during the teaching process, create scenarios and tasks, stimulate students' enthusiasm and motivation for learning, focus on outcomes, and enhance students' perception of the value of curriculum learning. Teachers should, based on their flexible command of teaching modes and experimental forms, actively interact and collaborate with students, and accurately and efficiently address the issues encountered by students during the experimental process. At the same time, students should be encouraged to collaborate and communicate with each other, especially through rational grouping based on the actual needs of experimental teaching and differences students' abilities, learning styles, and more. This allows students to engage in effective interaction during the process, leveraging each other's strengths and making progress together.

8.3 Adopt a Systems Perspective and Emphasize the "Multiplier Effect" of Factors

The ISM illustrates the interrelationships among experimental influencing teaching satisfaction. These factors are not independently present in the system but interact and coordinate with each other. From a systems theory perspective, numerous factors can form clusters of influencing factors. These clusters can have different combinations at different stages, effects on teaching resulting in varying satisfaction. The superposition of influencing factors will amplify the impact of a single factor, creating a multiplier effect, which significantly affects the effectiveness and quality experimental teaching. When combining the ISM and the MICMAC model, and formulating measures to enhance the quality effectiveness of experimental teaching and promote teaching satisfaction, the following points should be taken into consideration:

First, a thorough understanding of the systemic nature of experimental teaching satisfaction is essential. It is necessary to adopt a systems theory perspective and take appropriate measures for all dimensions of influencing

factors involved, enabling systematic management.

Second, when formulating measures to enhance the quality and effectiveness of experimental teaching and improve teaching satisfaction, it is imperative to dispel one-sided perspectives in teaching management and operations, bridge the gap between theory and practice, and address issues such as grade inflation and disparities in ability. Factors at the root, intermediate, and surface levels that contribute to the current situation should be thoroughly assessed, and management strategies should take a comprehensive and curative approach.

Third, the degree and hierarchy of the impact of various factors may change due to differences in majors, courses, and individual students, especially as students progress from their first year to their fourth year, improving their professional knowledge, self-awareness, and learning abilities. The extent and relationships of the factors will evolve. It is important to establish a mindset of continuous improvement and dynamically manage the factors influencing experimental teaching satisfaction.

DISCLAIMER (ARTIFICIAL INTELLIGENCE)

Authors hereby declare that NO generative Al technologies such as Large Language Models (ChatGPT, COPILOT, etc) and text-to-image generators have been used during writing or editing of manuscripts.

COMPETING INTERESTS

Authors have declared that no competing interests exist.

REFERENCES

- Rao, P. Venu Gopal, and Sanjay Asthana. A study on job satisfaction of teachers in relation to the demographic factors of schools in Karimnagar District of Telangana State. Asian Journal of Education and Social Studies. 2022;37(3): 9-14.
 - Available:https://doi.org/10.9734/ajess/202 2/v37i3802.
- Pimpong, Millicent, Philip Oti-Agyen, Aaron Kumah, Dorcas Darkoah Kyeremeh. Job satisfaction among staff of the college of technology education, Kumasi (COLTEK) of the University of Education, Winneba.

- Asian Research Journal of Arts & Social Sciences. 2019;8 (1):1-13.
- Available:https://doi.org/10.9734/ARJASS/2019/45768.
- 3. Richardson PW, Watt HM. Factors influencing teaching choice: Why do future teachers choose the career? International Handbook of Teacher Education. 2016:2: 275-304.
- 4. He Hongmei, Sun Xiaohui, Liu Xirong. Deepening Experimental Teaching Reform to Enhance the Cultivation of Students' Innovation Abilities. Nei Jiang Ke Ji. 2016;37(01):149-150.
- 5. Yu Xiao, Bi Jidong. Empirical study on the satisfaction of virtual simulation experiment teaching of economics and management. Journal of Shandong Normal University (Social Sciences). 2022;67(05): 112-122.
- 6. Fornell C, Johnson MD, Anderson EW, et al. The Ameri-can Customer Satisfaction Index: Nature, Purpose, and Findings. Journal of Marketing. 1996;60(4):7-18.
- Chen Dafeng, Zhang Yanni. Empirical analysis of factors influencing satisfaction of experimental courses. Journal of Mudanjiang University. 2020;29(04):107-111.
- DOI: 10.15907/j.cnki.23-1450.2020.04.023
 8. Deng Ping'an. An empirical study on the evaluation of satisfaction with education and improvement strategies for college students in private institutions. Journal of Chifeng University (Natural Science Edition). 2015;31(16):217-220.
 - DOI: 10.13398/j.cnki.issn1673-260x.2015. 16.083
- 9. Yu Huai, Huang Yan. Research on strategies for improving college students' satisfaction with online english learning from the perspective of 4i theory. Journal of Jilin Engineering Normal University. 2023;39(09): 61-66.
- 10. Xiong Huajun, Ma Dali. The analysis of undergraduate teaching satisfaction from simultaneous analysis of several groups. Education Science. 2013;29(05):24-32.
- 11. Li Dan. An empirical study on the experiment teaching satisfaction degree in the major of fishery. Journal of Jimei University (Education Science Edition). 2013;14(02):121-124.
- 12. Gao Jiangjiang, Yu Ping. Research on influential factors of students' satisfaction in virtual experiment learning under MOOC environment. Experimental Technology and Management. 2018;35(01):221-225.

- 13. Li Xian. Analysis on the influencing factors of college students' satisfaction with college teaching taking hainan province as an example. The World of Survey and Research. 2019;(02):49-54.
- Zhu Liancai, Wang Ning, Du Yatao. Research on the influencing factors and promotion strategies of online learning satisfaction of college students. Journal of National Academy of Education Administration. 2020;(05):82-88.
- 15. Zhang Xueyan, Sun Lixin. Research on the influencing factors of open education students' online learning satisfaction based on interpretive structure model. Adult Education. 2022;42(03):48-57.
- Li Mengxuan, Zhou Yi. Study on teaching reform of experimental course content and teaching model of engineering management based on satisfaction theory. Engineering Economy. 2019;29(08):64-69.
- 17. Schwab JJ. The practical3: translation into curriculum. The School Review. 1973;81(4): 501-522.
- 18. Hu Yuanlin. The Study of the Influencing Factors on Learning Satisfaction in Local Universities. Higher Education Exploration. 2018;(03):43-50.
- Gao Jiangjiang, Yu Ping. Research on influential factors of students' satisfaction in virtual experiment learning under MOOC environment. Experimental Technology and Management. 2018;35(01):221-225.
- 20. Changqing Li. A Study on the Relationship between Academic Mood and Learning Satisfaction: The Mediating Role of Temperamental Optimism. Journal of Bingtuan Education Institute. 2022;32(06): 19-24.
- 21. Mengxuan Li, Zhou Yi. Study on teaching reform of experimental course content and teaching model of engineering management based on satisfaction theory. Engineering Economy. 2019;29(08):64-69.
- Wang Fang. The Influencing Factors of college students' satisfaction with teaching: based on HLM analysis. Fudan Education Forum. 2018;16(01):48-55+97.
- 23. Qiu Yan, Zhao Shide, Wang Yan. Research on satisfaction of economic and management experimental teaching based on structural equation model. Journal of Huangshan University. 2022;24(02):128-132.
- 24. Xinjun Lv. Research on factors affecting student class satisfaction An analysis based on structural equation modeling.

- Theory and Practice of Contemporary Education. 2015;7(01):151-154.
- 25. Ding Xuemei, Chen Chengzhen, Sun Boxing. Selection of statistical methods of different satisfaction analysis on experimental teaching modes and complication by SPSS19.0 software. Research and Exploration in Laboratory. 2018;37(11):198-203.
- Cai Wenbo, Liu Junli. Teaching Satisfaction: Which has More Influence on Teachers' Teaching Behavior or Students' Learning Behavior. Higher Education Exploration. 2022;(05):63-69+103.
- 27. Zhiqian Li, Daoling Cui. Study in experimental course satisfaction of graduate majoring in business and

- management and its influencing factors Based on a survey at Nanjing Audit University. Journal of Changchun Education Institute. 2018;34(04):37-42.
- 28. Niu Liwei, Liu Lei, Zheng Huiqiu, Wang Yanling. Investigation and analysis on experimental teaching satisfaction of Child and Adolescent Health. Journal of Modern Medicine & Health. 2022;38(20):3480-3483.
 - 29. Xu Fang, Liu Erping, Zou Wei, Bo Hua, Zhang Xuehui, Zhao Tiantian, Wang Qi, Xu Wei Qiong. Survey of Satisfaction of students majoring in preventive medicine of practical teaching based on the likert scale. Journal of Higher Education. 2023;9 (08): 62-65.

Disclaimer/Publisher's Note: The statements, opinions and data contained in all publications are solely those of the individual author(s) and contributor(s) and not of the publisher and/or the editor(s). This publisher and/or the editor(s) disclaim responsibility for any injury to people or property resulting from any ideas, methods, instructions or products referred to in the content.

© Copyright (2024): Author(s). The licensee is the journal publisher. This is an Open Access article distributed under the terms of the Creative Commons Attribution License (http://creativecommons.org/licenses/by/4.0), which permits unrestricted use, distribution, and reproduction in any medium, provided the original work is properly cited.

Peer-review history:
The peer review history for this paper can be accessed here:
https://www.sdiarticle5.com/review-history/118664